

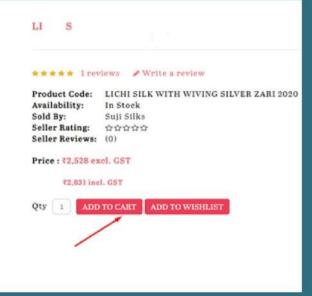
After the checkout, you will receive detailed information about the selected product

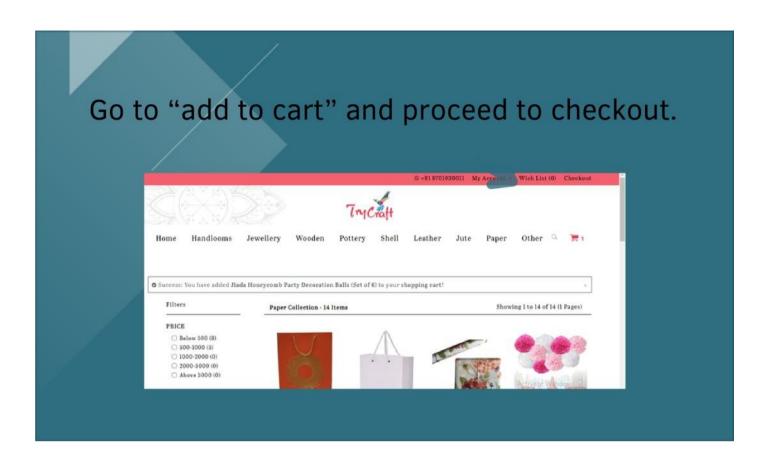


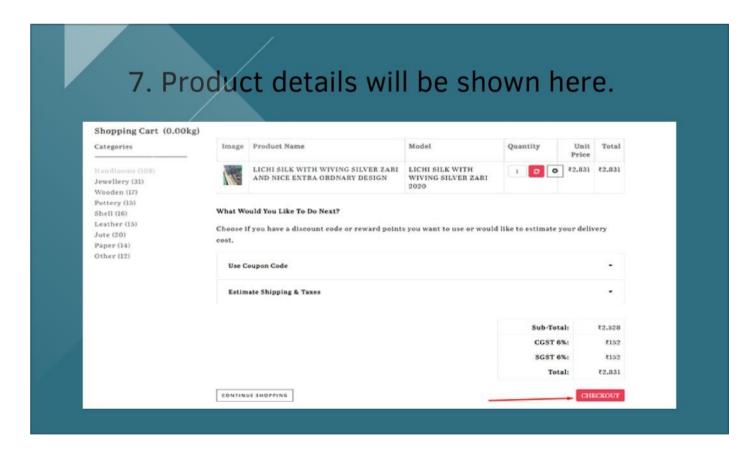


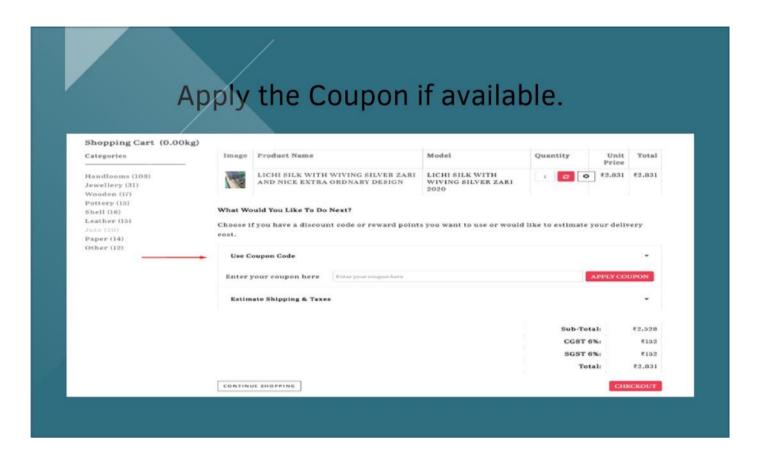
Select the "add to cart" option, or add the product to wishlist to save.

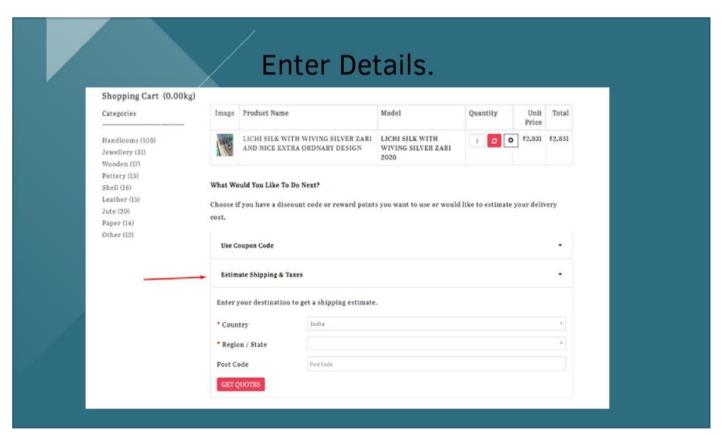




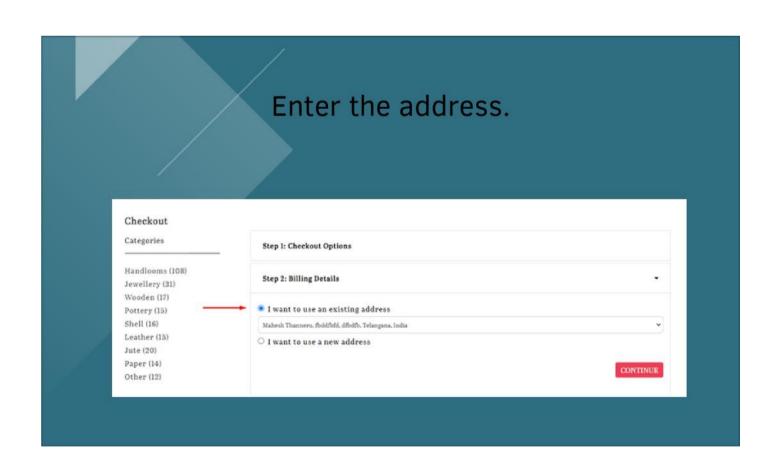


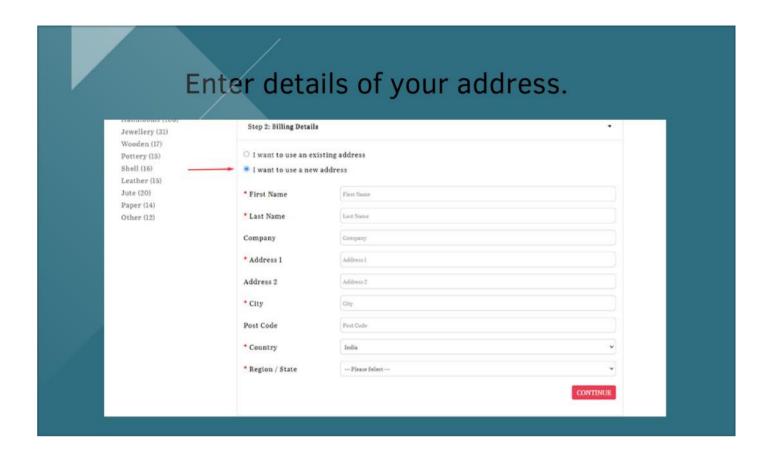


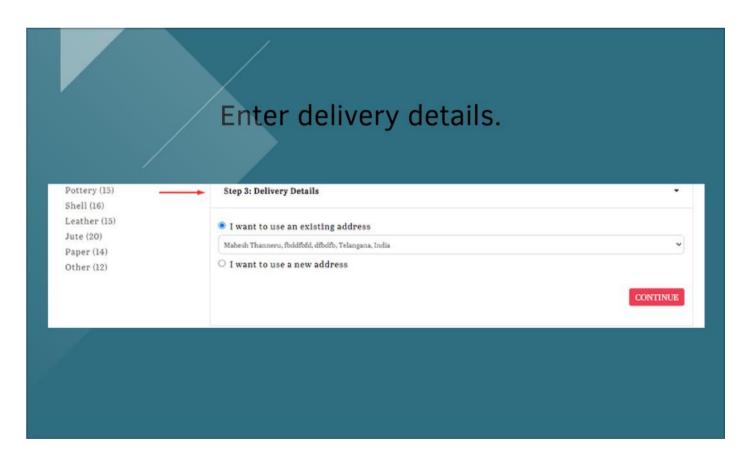


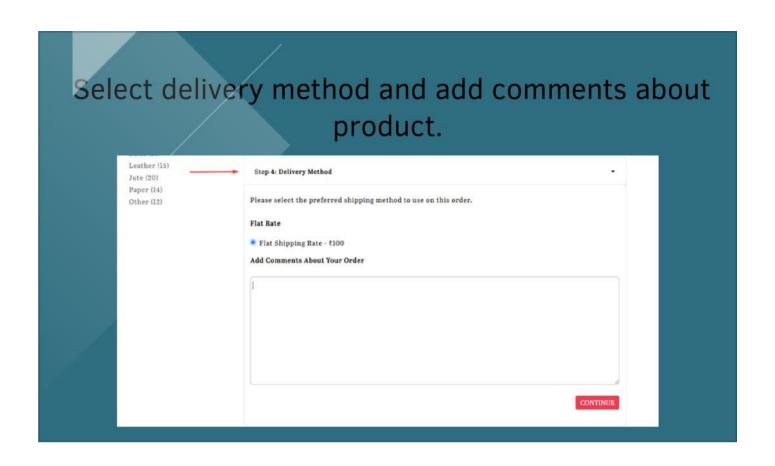


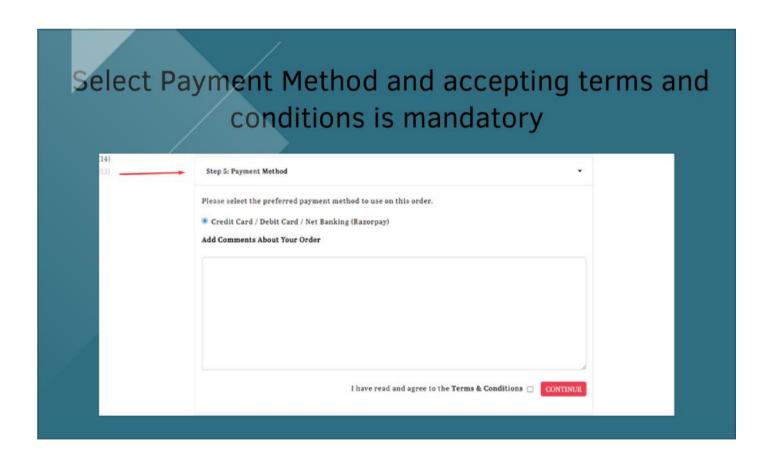
To proceed, further register for an account or for the guest account. Checkout Categories Step 1: Checkout Options Handlooms (108) **New Customer Returning Customer** Jewellery (31) Checkout Options: I am a returning customer Wooden (17) Pottery (15) Register Account E-Mail Shell (16) O Guest Checkout E-Mail Leather (15) By creating an account you will be able to shop Jute (20) Password faster, be up to date on an order's status, and keep Paper (14) Other (12) track of the orders you have previously made. Forgotten Password LOGIN

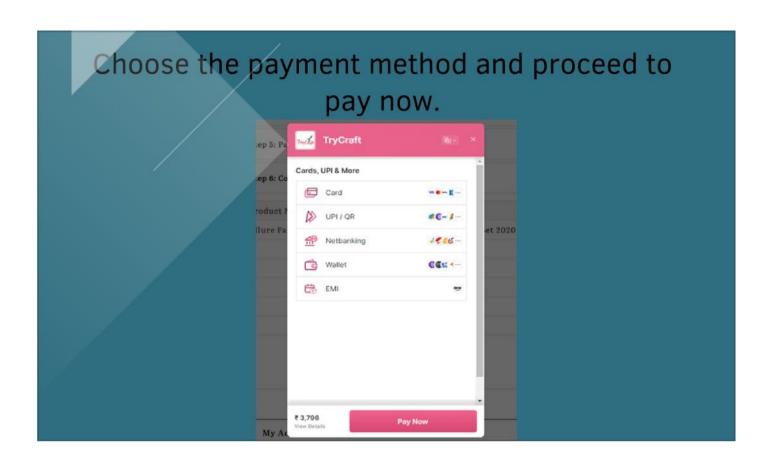


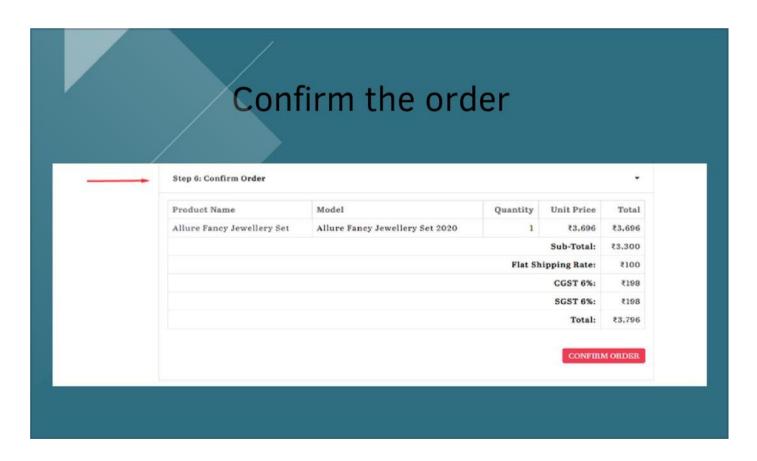












1. Welcome to Trycraft

- Brief overview of Trycraft's mission and purpose.
- Introduction to the e-commerce platform's core values.

2. Understanding the Platform

- Explanation of how Trycraft connects buyers and sellers.
- Overview of the diverse range of products available.

3. Accessing Trycraft

- Step-by-step guide on how users can access Trycraft website

4. User Registration

- Importance of creating an account.
- Step-by-step registration process.
- Account verification procedures.

5. Account Settings

- Overview of user account settings.
- How to personalize profiles and manage preferences.

6. Exploring Product Categories

- Overview of the different product categories available.
- How to navigate and discover new products.

7. Adding to Cart

- How to add products to the shopping cart.
- Managing and reviewing items in the cart.

8. Checkout Process

- Step-by-step guide on the checkout process.
- Payment options and security measures.

9. Order Confirmation

- Receipt of purchase and order confirmation.
- Accessing order details in the user account.

10. Order Status

- Understanding different order statuses.
- Tracking purchased items through the platform.

11. Interacting with Sellers

- Communication tools available for buyers and sellers.
- Providing feedback and ratings.

12. Email Communication

- Overview of the emails users receive from Trycraft.
- Significance of each email throughout the purchase process.

13. Updating Information

- How to update personal information.
- Security measures for protecting user accounts.
- Managing orders and returns.

14. Providing Feedback

- Importance of user feedback.
- Methods for reaching customer support.